# Feverfew

Tanacetum parthenium (L.) Sch. Bip. (syn. Chrysanthemum parthenium [L.] Bernh.)

[Fam. Asteraceae]

#### **OVERVIEW**

Feverfew is ranked 19th among herbal supplements sold in mainstream retail outlets in the U.S. It is used primarily for migraine prophylactic effects, and for concomitant nausea and vomiting. Many commercial feverfew preparations are standardized based on 0.1% to 0.2% parthenolide content. However, different commercial preparations can vary widely in parthenolide content depending upon the geographical location from which the seeds were derived, the vegetative cycle of the plant at the time of harvest, the parts of the plant used, and the duration and conditions of storage. Parthenolide, once believed to be the primary active

constituent, is no longer considered principal; other, unknown compounds are believed to be responsible for feverfew's anti-migraine activity.

#### **PRIMARY USES**

- Migraine prophylaxis
- Nausea and vomiting associated with migraine

#### PHARMACOLOGICAL ACTIONS

Anti-nociceptive; anti-inflammatory; inhibits collagen-induced bronchoconstriction; anti-thrombotic potential; inhibits prostaglandin synthesis; inhibits serotonin release; inhibits mast cell release of histamine.

#### **DOSAGE AND ADMINISTRATION**

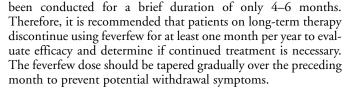
Optimal doses of feverfew for therapeutic benefits have not been established. However, an adult dose equivalent to 0.2–0.6 mg of parthenolide is recommended for migraine prophylaxis.

DRIED LEAVES: 50–150 mg per day, as indicated by the clinical studies.

FRESH LEAVES: 2.5 leaves per day, with or after food.

TINCTURE: (1:5, 25% ethanol) 5–20 drops per day.

NOTE: Clinical experience suggests that the beneficial effects of feverfew for migraine prophylaxis can usually be seen within 4–6 weeks of initiating treatment. However, the duration of treatment will vary for individual migraine sufferers. There are no long-term safety data because clinical studies showing positive results for the effects of feverfew on migraine prophylaxis have

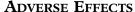


#### **CONTRAINDICATIONS**

Feverfew is contraindicated for persons who are allergic to feverfew (*Tanacetum parthenium*) and other members of the family *Asteraceae*, including ragweed (*Ambrosia spp.*), chrysanthemums (*Chrysanthemum spp.*), marigolds (*Calendula officinalis*),

chamomile (*Matricaria* spp.), yarrow (*Achillea* spp.), and daisies. Feverfew is not recommended for children under two years of age.

PREGNANCY AND LACTATION: Not for use in pregnancy and lactation. Feverfew is contraindicated during pregnancy because it may act as an emmenogogue in early pregnancy.



Allergic contact dermatitis can result from handling fresh feverfew. Mouth ulceration and swelling of the tongue, lips, and oral mucosa have also been reported. Abdominal pains and indigestion have been reported for feverfew users who chewed the leaves over a period of years. Diarrhea, flatulence, nausea, and vomiting were rare, but important enough to discontinue treatment. Although long-term toxicity data are presently unavailable, no serious side effects have been noted in patients taking the plant for several years.



Photo © 2003 stevenfoster.com

#### **DRUG INTERACTIONS**

No adverse side effects were noted in a large number of individuals taking feverfew in combination with other medications. Pharmacological studies suggest that, in theory, feverfew should not be ingested with anticoagulants or antiplatelet agents such as aspirin or warfarin. However, this recommendation is speculative and has yet to be substantiated by pharmacological or clinical data

# Clinical Over<u>view</u>

#### **CLINICAL REVIEW**

In six trials that included a total of 279 participants, 5 demonstrated positive effects in treating migraine. However, 1 trial examining feverfew's effects on arthritis found no apparent benefit. Three of the 5 migraine studies were randomized, double-blind, and placebo-controlled. In one of these studies, the participants used a feverfew extract, but did not experience a reduction in the number of migraine attacks; however, they were able to use fewer drugs during the period in which they took the feverfew. It has been theorized that the therapeutic effect of feverfew is due to an unidentified plant constituent that may have been lost or

degraded in the extract made from feverfew material used in a study that did not produce positive results. In addition, the leaves of the plant used in the latter study were not cultivated from certified seeds. By comparison, the studies using dried feverfew leaf found a reduction in number and severity of migraine attacks. Feverfew consistently reduced vomiting and nausea associated with migraine. A recently published literature review concluded that the efficacy of feverfew for the prevention of migraine has not been established beyond reasonable doubt. In addition, one trial found that feverfew did not benefit women with rheumatoid arthritis.

**6** 

(1)

# **Feverfew**



Tanacetum parthenium (L.) Sch. Bip. (syn. Chrysanthemum parthenium [L.] Bernh.) [Fam. Asteraceae]

#### **OVERVIEW**

Feverfew is usually collected when the plant is in bloom. However, different commercial preparations can vary widely in active ingredients depending on where the plant was growing, its condition at the time of harvest, and the parts of the plant used. Parthenolide is an active ingredient in feverfew that may be partly responsible for its effects in preventing and treating migraine headache, although scientists now believe that some other unidentified compound(s) may be responsible. Many feverfew products are standardized to contain between 0.1-0.2% parthenolide. Feverfew is ranked 19th among herbal supplements sold in mainstream retail outlets in the U.S.

### **USES**

Migraine prevention; nausea and vomiting associated with migraine.

#### **DOSAGE**

To prevent migraine, take adult dose equal to 0.2-0.6 mg of parthenolide. Benefits usually begin within 4-6 weeks after starting treatment. The length of treatment will vary for individual migraine sufferers.

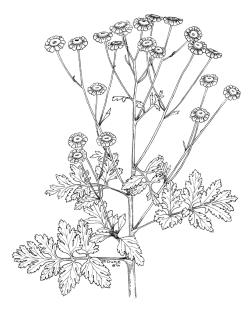
DRIED LEAVES: 50-150 mg per day, as indicated by clinical studies.

FRESH LEAVES: 2.5 leaves per day, with or after food. TINCTURE: 5–20 drops per day [1:5, 25% ethanol].

#### CONTRAINDICATIONS

Consult a healthcare provider before using feverfew if you are allergic to this or other plants in the family Asteraceae such as ragweed, chrysanthemums, marigolds, chamomile, yarrow, and daisies. Feverfew is not recommended for children under 2 years of age. PREGNANCY AND LACTATION: Feverfew should not be

used during pregnancy or while breast-feeding.



#### Adverse Effects

No serious side effects have been noted in individuals taking feverfew for a period of years. Skin inflammation can result from handling fresh feverfew. Mouth ulcers and swelling of the tongue, lip, and the mucous membrane of the mouth may occur. Abdominal pains and indigestion have been reported for feverfew users who chewed the leaves over a period of years. Diarrhea, flatulence, nausea, and vomiting occur rarely.

## **DRUG INTERACTIONS**

There are no known drug interactions. Theoretically, feverfew should not be ingested at the same time as bloodthinning (anticoagulant or antiplatelet) medications like aspirin or warfarin. However, this has not been scientifically proven in human studies.

#### Comments

When using a dietary supplement, purchase it from a reliable source. For best results, use the same brand of product throughout the period of use. As with all medications and dietary supplements, please inform your healthcare provider of all herbs and medications you are taking. Interactions may occur between medications and herbs or even among different herbs when taken at the same time. Treat your herbal supplement with care by taking it as directed, storing it as advised on the label, and keeping it out of the reach of children and pets. Consult your healthcare provider with any questions.



30tanical 

The information contained on this sheet has been excerpted from The ABC Clinical Guide to Herbs © 2003 by the American Botanical Council (ABC). ABC is an independent member-based educational organization focusing on the medicinal use of herbs. For more detailed information about this herb please consult the healthcare provider who gave you this sheet. To order The ABC Clinical Guide to Herbs or become a member of ABC, visit their website at www.herbalgram.org.

# Feverfew

# Tanacetum parthenium (L.) Sch. Bip.

[Fam. Asteraceae]

#### **OVERVIEW**

Traditionally, feverfew was used for a wide range of disorders including psoriasis, toothache, insect bites, rheumatism, vertigo, colic, cleansing the kidneys and bladder, stomach pain, menstrual problems, inflammation, and fever (Hobbs, 1989; Groenewegen et al., 1992). The ancient Greeks called feverfew "parthenium" because, according to legend, it was used to save the life of someone who had fallen from the Parthenon, the Doric temple of the virgin goddess Athena on the Acropolis in Athens (Hobbs, 1989). However, its name may be more likely based on feverfew's traditional use for alleviating menstrual cramps in young girls (parthenos = virgin in Greek). Currently, feverfew is used primarily for migraine prophylactic effects, and for concomitant nausea and vomiting (Brown, 1995; ESCOP, 1996; Johnson et al., 1985; Murphy et al., 1988). Feverfew is ranked 19th among herbal supplements sold in mainstream retail outlets in the U.S. (Blumenthal, 2001).



Photo © 2003 stevenfoster.com

#### **DESCRIPTION**

Feverfew preparations consist of the aerial parts or leaves of *Tanacetum parthenium* (L.) Sch. Bip. (syn. *Chrysanthenum parthenium* (L.) Bernh.) [Fam. *Asteraceae*], collected when the plant is in flower (Bradley, 1992; Reynolds, 1993; Newall *et al.*, 1996). The fresh leaves can also be chewed to obtain the purported therapeutic benefits (Newall *et al.*, 1996). Many commercial feverfew preparations are standardized based on parthenolide content (0.1% [French regulatory authorities] to 0.2% [Canadian authorities] are suggested as minimum contents for quality control purposes) (Bruneton, 1999; Evans, 1998). However, different commercial preparations can vary widely in parthenolide content depending upon the geographical location from which the seeds were derived, the vegetative cycle of the plant at the time of harvest, the parts of the plant used, and the

duration and conditions of storage (Bruneton, 1999; Evans, 1998; Heptinstall, 1992). No parthenolide was detected in feverfew grown in Mexico or Yugoslavia, and the feverfew in both countries contained eudesmolides and guaianolides as the primary constituents (Heptinstall et al., 1992). Recent evidence indicates that the pharmacological activity of feverfew in the treatment and prophylaxis of migraines is not attributed to parthenolide content as was previously thought, but to other unidentified constituents (Awang, 1998a; de Weerdt et al., 1996). In addition, parthenolide is not a unique constituent of feverfew (Heptinstall et al., 1992); parthenolide is detected in 34 plant species (25 from Asteraceae, nine from Magnoliaceae) (Heptinstall et al., 1992; Heptinstall and Awang, 1998). Therefore, parthenolide is used to ensure that the correct chemotype of T. parthenium is used, but it is not an assurance of the botanical identity or efficacy of feverfew products (Awang, 1998b). Since the active constituents are unknown, it is recommended that preparations containing the whole leaf (dried or fresh) should be used (Awang, 1998b; Heptinstall and Awang, 1998). Since parthenolide stability can vary with storage conditions, feverfew should be stored in a cool, dry, dark environment (Heptinstall et al., 1992; Heptinstall and Awang, 1998).

#### PRIMARY USES

- Migraine prophylaxis (de Weerdt et al., 1996; Palevitch et al., 1997; Anderson et al., 1988; Murphy et al., 1988; Johnson et al., 1985)
- Nausea and vomiting associated with migraine (Palevitch et al., 1997; Murphy et al., 1988; Johnson et al., 1985)

#### **DOSAGE**

Optimal doses of feverfew for therapeutic benefits have not been established; however, an adult dose equivalent to 0.2–0.6 mg of parthenolide is recommended for migraine prophylaxis (ESCOP, 1996; Johnson *et al.*, 1985; Murphy *et al.*, 1988).

#### Internal

### **Crude Preparations**

DRIED LEAF: 50–150 mg daily (Palevitch *et al.*, 1997; Murphy *et al.*, 1988; Johnson *et al.*, 1985).

FRESH LEAF: 2.5 leaves daily, with or after food (Newall et al., 1996)

TINCTURE: 1:5, 25% ethanol, 5–20 drops daily (Bradley, 1992).

#### **DURATION OF ADMINISTRATION**

#### Internal

#### **Crude Preparations**

Prophylaxis benefit for migraine can usually be seen within four to six weeks of the initiation of treatment (Brown, 1995; Palevitch *et al.*, 1997). However, the duration of treatment will vary for individual migraine sufferers (Brown, 1995). Successful clinical studies involving feverfew for migraine prophylaxis have been conducted for durations of up to 46 months;

longer-term safety data are not presently available (Johnson *et al.*, 1985; Murphy *et al.*, 1988; Palevitch *et al.*, 1997). It is recommended that patients continuing long-term use should discontinue therapy for at least one month per year to evaluate efficacy and determine whether continuation is necessary (ESCOP, 1996; Baldwin *et al.*, 1987). The feverfew dose should be tapered gradually over the preceding month to prevent potential withdrawal symptoms (ESCOP, 1996; Baldwin *et al.*, 1987).

#### **CHEMISTRY**

The constituents of feverfew can vary depending upon the chemotype and the geographical location from which the seeds were derived (Heptinstall et al., 1992). Constituents include sesquiterpene lactones including germacranolides—parthenolide (Bohlmann and Zdero, 1982; ESCOP, 1996; Hausen, 1992), eudesmolides—reynosin, and santamarin (Awang, 1989; Bohlmann and Zdero, 1982; Leung and Foster, 1996), guaianolides—canin and articanin (Bohlmann and Zdero, 1982; Bradley, 1992; Hausen, 1992; Leung and Foster, 1996). Parthenolide is usually the primary sesquiterpene lactone, but it is lacking in samples from Mexico and Yugoslavia (Heptinstall et al., 1992). Additional sesquiterpenes and monoterpenes include camphor, β-farnesene, germacrene, chrysanthenyl acetate, αpinene derivatives, bornyl acetate, bornyl angelate (Bohlmann and Zdero, 1982; Bradley, 1992; Newall et al., 1996), pyrethrin (Newall et al., 1996), flavonoids (Bruneton, 1999; Newall et al., 1996; Williams et al., 1995), tannins (Newall et al., 1996), and melatonin (Murch et al., 1997).

#### PHARMACOLOGICAL ACTIONS

#### Human

Antimigraine (Johnson et al., 1985; Murphy et al., 1988; Palevitch et al., 1997); however, more information is needed. Although past studies have focused upon parthenolide as the active component responsible for antimigraine activity, a recent Dutch study determined an alcoholic feverfew leaf extract (containing an appropriate level of parthenolide) to be ineffective in migraine prophylaxis, challenging previous hypotheses (Awang, 1998b; de Weerdt et al., 1996). The Dutch researchers suggest that another compound such as chrysanthenyl acetate, detected in significantly reduced amounts in the extract compared with the dried, whole plant material, may contribute to the antimigraine activity due to its prostaglandin inhibition (de Weerdt et al., 1996; Heptinstall and Awang, 1998).

#### Animal

Anti-nociceptive (Jain and Kulkarni, 1999); anti-inflammatory (Jain and Kulkarni, 1999); inhibits collagen-induced bronchoconstriction (Keery and Lumley, 1986).

#### In vitro

Anti-inflammatory (Williams et al., 1995; Brown et al., 1997); inhibits mast cell release of histamine (Hayes and Foreman, 1987); inhibits blood platelet secretion of serotonin (Heptinstall et al., 1985; Groenewegen and Heptinstall, 1990); anti-thrombotic potential (Voyno-Yasenetskaya et al., 1988; Groenewegen and Heptinstall, 1990; Löesche et al., 1987); inhibits prostaglandin synthesis (Pugh and Sambo, 1988); inhibits serotonin release (Béjar, 1996; Marles et al., 1992); inhibits eicosanoid synthesis (Sumner et al., 1992); alters vascular responses (Barsby et al., 1992, 1993a, 1993b); inhibits neutrophil phagocytosis (Williamson et al., 1988); antibacterial (Hayes and Foreman, 1987); cytotoxic (O'Neill et al., 1987).

#### MECHANISM OF ACTION

- May inhibit platelet behavior through the neutralization of sulphydryl groups on enzymes of proteins implicated in platelet aggregation and secretion (Heptinstall *et al.*, 1987).
- Sesquiterpene lactones and non-sesquiterpene lactones inhibit eicosanoid synthesis by inhibiting 5-lipoxygenase and cyclo-oxygenase in leukocytes (Sumner *et al.*, 1992).
   Tanetin may contribute to anti-inflammatory properties by inhibiting the generation of pro-inflammatory eicosanoids (Williams *et al.*, 1995; Hoult *et al.*, 1995).
- Parthenolide and other sesquiterpene lactones in extracts of fresh leaves appear to irreversibly and nonspecifically inhibit smooth muscle contractions (Barsby *et al.*, 1993a). In contrast, chloroform extracts of dried feverfew leaves, containing no parthenolide, produce reversible smooth muscle contractions via a selective open-channel block of voltage-dependent potassium channels (Barsby *et al.*, 1993b).
- Inhibits collagen-induced bronchoconstriction by inhibiting phospholipase A2 activity (Keery and Lumley, 1986).
- Parthenolide, and other sesquiterpene lactones inhibit serotonin release from bovine platelets. Serotonin has been implicated in the pathogenesis of migraines (Marles *et al.*, 1992).
- Parthenolide, michefuscalide, and chrysanthenyl acetate can inhibit prostaglandin synthetase, which catalyzes the conversion of arachadonic acid to prostaglandins (Pugh and Sambo, 1988).
- Extract inhibits histamine release from rat peritoneal mast cells (Hayes and Foreman, 1987).
- Blocks secretory activity in blood platelets and polymorphonuclear leukocytes (PMNs) (Heptinstall et al., 1985).
- Inhibits the release of serotonin from platelets and platelet aggregation (Heptinstall *et al.*, 1985).
- Inhibits neutrophil phagocytosis and degranulation (Williamson *et al.*, 1988).
- Extract inhibits mitogen-induced, human peripheralblood mononuclear cell proliferation and cytokinemediated responses (O'Neill *et al.*, 1987).

#### **CONTRAINDICATIONS**

Feverfew is contraindicated when the patient is allergic to members of family Asteraceae (Compositae), which includes feverfew (Tanacetum parthenium), ragweed (Ambrosia spp.), chrysanthemums (Chrysanthemum spp.), marigolds (Calendula officinalis), chamomile (Matricaria spp.), yarrow (Achillea spp.), and daisies (ESCOP, 1996, Hausen and Osmundsen, 1983; Newall et al., 1996). Not recommended for children under two years old (Awang, 1993). Contraindicated for presurgical patients due to possible anti-PAF activity (Brinker, 2001).

PREGNANCY AND LACTATION: Not for use in pregnancy or lactation (Awang, 1993). Contraindicated during pregnancy because it may act as an emmenagogue in early pregnancy (Brinker, 2001).

#### Adverse Effects

Allergic contact dermatitis can occur when feverfew is handled (Brinker, 2001). Mouth ulceration and swelling of the tongue, lips, and oral mucosa have also been reported (Hausen, 1992;

Murphy et al., 1988). Abdominal pains and indigestion have been reported for feverfew users who have chewed the leaves over a period of years (Hausen, 1992; Murphy et al., 1988). Diarrhea, flatulence, nausea, and vomiting were rare, but resulted in the discontinuation of treatment (ESCOP, 1996; Hausen, 1992). Although long-term toxicity data are presently unavailable, no serious side effects have been noted in patients taking the plant for a period of years (Hausen et al., 1992; Johnson et al., 1985; Murphy et al., 1988).

#### **DRUG INTERACTIONS**

No adverse side effects were noted in a large number of individuals taking feverfew together with other medications (ESCOP, 1996). Due to the pharmacology, speculative theories suggest that feverfew should not be consumed with anticoagulants or antiplatelet agents like aspirin or warfarin (Brinker, 2001; Bratman and Kroll, 1999). However, these theories have not been proven in a clinical or scientific setting (Boon and Smith, 1999).

# AMERICAN HERBAL PRODUCTS ASSOCIATION (AHPA) SAFETY RATING

CLASS 2B: Not to be used during pregnancy (McGuffin *et al.*, 1997). NOTE: Mouth ulceration and gastric disturbances have been reported in 6–15% of users, usually in the first week of use (McGuffin *et al.*, 1997).

#### **REGULATORY STATUS**

CANADA: The Canadian Health Protection Branch has issued Drug Identification Numbers (DIN) to dried-leaf products containing a minimum of 0.2% parthenolide with certification of botanical identity. The Feverfew Leaf Labeling Standard permits the following indications: "Traditional Herbal Medicine (THM) to help prevent recurring migraine headaches and associated nausea and vomiting" (Awang, 1998b; Health Canada, 1997; Leung and Foster, 1996).

EUROPEAN UNION: Dried aerial part, containing not less than 0.2% of parthenolide, is official in the *European Pharmacopoeia* 3rd ed. Supplement 2001 (Ph.Eur., 2001).

France: THM approved for specific indications (Bradley, 1992). Fresh or dried aerial parts are official in the *French Pharmacopoeia* (ESCOP, 1996).

GERMANY: Not reviewed by the German Commission E. No monograph in the *German Pharmacopoeia* (DAB).

SWEDEN: Classified as a natural product (De Smet *et al.*, 1993). As of January 2001, no feverfew products are listed in the Medical Products Agency (MPA) "Authorised Natural Remedies" (MPA, 2001).

SWITZERLAND: No feverfew products are licensed herbal medicines. No monograph in the *Swiss Pharmacopoeia*.

U.K.: Not on the *General Sale List* and no product licenses granted (Bradley, 1992).

U.S.: Dietary supplement (USC, 1994). Dried leaf and dried powdered leaf are official in the *United States National Formulary* (USP, 2002).

#### CLINICAL REVIEW

Six trials are outlined in the following table "Clinical Studies on Feverfew", including a total of 279 participants. All five of the trials examining feverfew's effects on migraine demonstrate some positive effects, but one trial examining feverfew's effects on

arthritis found no apparent benefit. Three of the five migraine studies were randomized, double-blind, and placebo-controlled (R, DB, PC) (de Weerdt et al., 1996; Murphy et al., 1988; Johnson et al., 1985). In one of these studies the participants used a feverfew extract but did not experience a reduction in the number of migraine attacks; however, they were able to use fewer drugs during the period they took the feverfew (de Weerdt et al., 1996). Awang (1998b) has theorized that the therapeutic effect of feverfew is due to an unidentified plant constituent that may have been lost or degraded in the extract made from the feverfew material used in the de Weerdt (1996) study. Further, the leaves of the plant used in the study were not cultivated from certified seeds (Awang, 1998b). By comparison, the studies using dried feverfew leaf found a reduced number and severity of migraine attacks (Palevitch et al., 1997; Murphy et al., 1988; Johnson et al., 1985). Feverfew consistently reduced vomiting and nausea associated with migraine (Palevitch et al., 1997; Murphy et al., 1988; Johnson et al., 1985). A recently published literature review concludes that the efficacy of feverfew for the prevention of migraine has not been established beyond reasonable doubt (Pittler et al., 2000). One trial found that feverfew did not benefit women with rheumatoid arthritis (Pattrick et al., 1989).

## **BRANDED PRODUCTS**

Studies conducted were based on generic, not specific products.

#### REFERENCES

Anderson D, Jenkinson P, Dewdney R, Blowers S, Johnson E, Kadam N. Chromosomal aberrations and sister chromatid exchanges in lymphocytes and urine mutagenicity of migraine patients: a comparison of chronic feverfew users and matched non-users. *Hum Toxicol* 1988;7(2):145–52.

Awang D. Feverfew fever: A headache for the consumer. *HerbalGram* 1993;29:34–36, 66.

Awang D. Feverfew (Herbal Medicine). Can Pharm J 1989;122(5):266-70.

Awang D. Parthenocide: The demise of a facile theory of feverfew activity. J Herbs Spices Med Plants 1998a;5(4):95–8.

Awang D. Prescribing therapeutic feverfew. Integr Med 1998b;1(1):11.

Baldwin C, Anderson L, Phillipson J. What pharmacists should know about feverfew. Pharml J 1987 Aug 29;237–9.

Barsby R, Knight D, McFadzean I. A chloroform extract of the herb feverfew blocks voltage-dependent potassium currents recorded from single smooth muscle cells. J Pharm Pharmacol 1993b;45(7):641–5.

Barsby R, Salan U, Knight D, Hoult J. Feverfew and vascular smooth muscle: extracts from fresh and dried plants show opposing pharmacological profiles, dependent upon sesquiterpene lactone content. *Planta Med* 1993a;59(1):20–5.

Barsby R, Salan U, Knight D, Hoult J. Feverfew extracts and parthenolide irreversibly inhibit vascular responses of the rabbit aorta. *J Pharm Pharmacol* 1992;44(9):737–40.

Béjar E. Parthenolide inhibits the contractile responses of rat stomach fundus to fenfluramine and dextroamphetamine but not serotonin. *J Ethnopharmacol* 1996;50(1):1–12.

Berry M. Feverfew. Pharm J 1994;(253):806-8.

Blumenthal M. Herb sales down 15% in mainstream market. *HerbalGram* 2001;51:69.

Blumenthal M, Busse WR, Goldberg A, Gruenwald J, Hall T, Riggins CW, Rister RS (eds.). Klein S, Rister RS (trans.). *The Complete German Commission E Monographs—Therapeutic Guide to Herbal Medicines*. Austin, TX: American Botanical Council; Boston: Integrative Medicine Communication; 1998;12.

Bohlmann F, Zdero C. Sesquiterpene lactones and other constituents from *Tanacetum parthenium. Phytochemistry* 1982;21:2543–9.

Boon H, Smith M. The Botanical Pharmacy-The Pharmacology of 47 Common Herbs. Quarry Health Books; 1999;133–9.

Bradley P (ed.). Feverfew monograph. In: British Herbal Compendium, Vol. 1. Dorset, England: British Herbal Medicine Association; 1992;81–91.

Bratman S, Kroll D. Feverfew (Tanacetum parthenium). Clinical Evaluation of Medicinal Herbs and Other Therapeutic Natural Products. Rocklin, CA: Prima Publishing; 1999;1–6.

Brinker F. Herb Contraindications and Drug Interactions, 3rd ed. Sandy, OR: Eclectic

- Medical Publications; 2001;95.
- Brown A, Edwards C, Davey M. Effects of extracts of *Tanacetum* species on human polymorphonuclear leucocyte activity *in vitro*. *Phytother Res* 1997;(11)479–84.
- Brown D. Feverfew. In: Herbal Prescriptions for Better Health—Your Up-to-date Guide to the Most Effective Herbal Treatments. Rocklin, CA: Prima Health; 1995:91–5.
- Bruneton, J. Pharmacognosy, Phytochemistry, Medicinal Plants. Paris: Lavoisier Publishing: 1999;361–3.
- Collier H, Butt N, McDonald-Gibson W, Saeed S. Extract of feverfew inhibits prostaglandin biosynthesis. *Lancet* 1980;Oct 25;922–3.
- De Smet P, Keller K, Hansel R, Chandler R. *Adverse Effects of Herbal Drugs* Vol. 2. Berlin: Springer-Verlag; 1993;81.
- de Weerdt C, Bootsma H, Hendricks H. Herbal medicines in migraine prevention: Randomized double-blind placebo-controlled crossover trial of a feverfew preparation. *Phytomedicine* 1996;3(3):225–30.
- ESCOP. See: European Scientific Cooperative on Phytotherapy.
- European Pharmacopoeia. (Ph.Eur. 3rd Edition Supplement 2001). Strasbourg, France: Council of Europe; 2001;840–1.
- European Scientific Cooperative on Phytotherapy. ESCOP Monographs on the Medicinal Uses of Plant Drugs. Exeter, U.K.: ESCOP; 1996 Mar;1–6.
- Evans W. Trease and Evans' Pharmacognosy Fourteenth Edition. London: WB Saunders Company LTD; 1998;328.
- Foster S. Feverfew. *Botanical Booklet Series No. 310*. Austin: American Botanical Council; 1996.
- Groenewegen W, Hepstinstall S. Amounts of feverfew in commercial preparations of the herb. *Lancet* 1986;1(8471):44–5.
- Groenewegen W, Heptinstall S. A comparison of the effects of an extract of feverfew and parthenolide, a component of feverfew, on human platelet activity *in-vitro*. *J Pharm Pharmacol* 1990;42(8):553–7.
- Groenewegen W, Knight D, Heptinstall S. Progress in the medicinal chemistry of the herb feverfew. *Prog Med Chem* 1992;29:217–38.
- Hausen B, Osmundsen P. Contact allergy to parthenolide in *Tanacetum parthenium* (L.) Schultz- Bip. (feverfew, *Asteraceae*) and cross-reactions to related sesquiterpene lactone containing *Compositae* species. *Acta Derm Venereol* 1983;63(4):308–14.
- Hausen B. Sesquiterpene Lactones-Tanacetum parthenium. Adv Effects Herbal Drugs 1992;255-60.
- Hayes N, Foreman J. The activity of compounds extracted from feverfew on histamine release from rat mast cells. J Pharm Pharmacol 1987;39(6):466–70.
- Health Canada. Labeling Standard: Feverfew Leaf. Ottawa, Ontario: Health Canada Therapeutic Products Directorate. August 6, 1997;1–3.
- Heptinstall S, Awang D, Dawson B, Kindack D, Knight D, May J. Parthenolide content and bioactivity of feverfew (*Tanacetum parthenium* (L.) Schultz-Bip.). Estimation of commercial and authenticated feverfew products. *J Pharm Pharmacol* 1992;44:391–395.
- Heptinstall S, Awang D. Feverfew: A review of its history, its biological and medicinal properties, and the status of commercial preparations of the herb. ACS Symposium Series 691. Phytomedicines of Europe–Chemistry and Biological Activity 1998; 158–75.
- Heptinstall S, Groenewegen W, Spangenberg P, Loesche W. Extracts of feverfew may inhibit platelet behavior via neutralization of sulphydryl groups. J Pharm Pharmacol 1987;39(6):459–465.
- Heptinstall S, White A, Williamson L, Mitchell J. Extracts of feverfew inhibit granule secretion in blood platelets and polymorphonuclear leucocytes. *Lancet* 1985;1(8437):1071–4.
- Hobbs C. Feverfew, Tanacetum parthenium: A review. HerbalGram 1989;20:26–35.
  Hoult J, Pang L, Bland-Ward P, et al. Inhibition of leucocyte 5-lipoxygenase and cyclo-oxygenase but not constitutive nitric oxide synthase by tanetin, a novel flavonol derived from feverfew, Tanacetum parthenium. Pharm Sci 1995;1:71–4.

- Jain N, Kulkarni S. Antinociceptive and anti-inflammatory effects of *Tanacetum parthenium* L. extract in mice and rats. J Ethnopharmacol 1999;68(1–3):251–9.
- Johnson E, Kadam N, Hylands D, Hylands J. Efficacy of feverfew as prophylactic treatment of migraine. BMJ 1985;291(6495):569–73.
- Keery R, Lumley P. Does feverfew extract exhibit phospholipase A2 inhibitory activity in vivo? Proc Brit Pharm Soc 1986;Sept;10–18.
- Leung A, Foster S. Feverfew. In: Encyclopedia of Common Natural Ingredients. New York: John Wiley and Sons, Inc.; 1996;246–7.
- Löesche W, Mazurov A, Heptinstall S, et al. An extract of feverfew inhibits interactions of human platelets with collagen substrates. Thromb Res 1987;48(5):511–18.
- Marles R, Kaminski J, Arnason J, et al. A bioassay for inhibition of serotonin release from bovine platelets. J Nat Prod 1992;55(8):1044–1056.
- McGuffin M, Hobbs C, Upton R, Goldberg A (eds.). American Herbal Products Association's Botanical Safety Handbook. Boca Raton: CRC Press; 1997.
- Medical Products Agency (MPA). Naturläkemedel: Authorised Natural Remedies (as of January 24, 2001). Uppsala, Sweden: Medical Products Agency; 2001.
- MPA. See: Medical Products Agency.
- Murch S, Simmons CB, Saxena PK. Melatonin in feverfew and other medicinal plants [letter]. *Lancet* 1997;350(9091):1598–9.
- Murphy J, Heptinstall S, Mitchell J. Randomized double-blind placebo-controlled trial of feverfew in migraine prevention. *Lancet* 1988;2(8604):189–92.
- Newall C, Anderson L, Phillipson J. Feverfew. Herbal Medicines. A Guide for Healthcare Professionals. London: The Pharmaceutical Press; 1996;119–21.
- O'Neill L, Barrett M, Lewis G. Extracts of feverfew inhibit mitogen-induced human peripheral blood mononuclear cell proliferation and cytokine mediated responses: A cytotoxic effect. *Br J Clin Pharmacol* 1987;(23):81–3.
- Palevitch D, Earon G, Carasso R. Feverfew (*Tanacetum parthenium*) as a prophylactic treatment for migraine: A double-blind placebo-controlled study. *Phytother Res* 1997;11:508–11.
- Pattrick M, Heptinstall S, Doherty M. Feverfew in rheumatoid arthritis: a double blind, placebo controlled study. *Ann Rheum Dis* 1989;48(7):547–9.
- Ph.Eur. See: European Pharmacopoeia.
- Pittler M, Vogler B, Ernst E. Feverfew for preventing migraine (Cochrane review). Cochrane Database Syst Rev 2000;(3):CD002286
- Pizzorno JE, Murray MT, editors. Textbook of Natural Medicine. Vol. 1, 2nd ed. New York: Churchill Livingston; 1999:975–7.
- Pugh W, Sambo K. Prostaglandin synthetase inhibitors in feverfew. J Pharm Pharmacol 1988;40(10):743–5.
- Reynolds J (ed.). Martindale—The Extra Pharmacopoeia, Thirtieth Edition. London: The Pharmaceutical Press; 1993;70.
- Sumner H, Salan U, Knight D, Hoult J. Inhibition of 5-lipoxygenase and cyclooxygenase in leukocytes by feverfew. Involvement of sesquiterpene lactones and other components. *Biochem Pharmacol* 1992;43(11):2313–20.
- United States Pharmacopeia (USP 25th Revision) National Formulary (NF 20th Edition). Rockville, MD: The United States Pharmacopeial Convention, Inc. 2002.
- USP. See: United States Pharmacopeia.
- Voyno-Yasenetskaya T, Loesche W, Groenewegen W, et al. Effects of an extract of feverfew on endothelial cell integrity and on cAMP in rabbit perfused aorta. J Pharm Pharmacol 1988;40(7):501–2.
- Williams C, Hoult J, Harborne J, et al. A biologically active lipophilic flavonol from Tanacetum parthenium. Phytochemistry 1995;38(1):267–70.
- Williamson L, Harvey D, Sheppard K, Fletcher J. Effect of feverfew on phagocytosis and killing of *Candida guilliermondii* by neutrophils. *Inflammation* 1988;12(1):11–6.

# Clinical Studies on Feverfew (Tanacetum parthenium [L.] Schultz Bip.)

Author/Year	Subject	Design	Duration	Dosage	Preparation	Results/Conclusion
de Weerdt et al., 1996	Migraine	R, DB, PC, CO n=44 men and women with migraine at least Ix/month	9 months: I placebo capsule/day for I month; 4 months feverfew, and 4 months placebo	One, 143 mg capsule/day	Dried alco- holic extract of feverfew leaves provid- ing 0.5 mg of parthenolide per capsule, prepared by investigators	Feverfew did not reduce the number of migraine attacks. However, patients taking feverfew had a tendency to use fewer symptomatic drugs during the period they took feverfew.  Note: It is very likely that this extract and/or its method of preparation caused degradation of active constituents.
Palevitch et al., 1997	Migraine	R, DB, CO (there was also an O phase for the first 2 months) n=57 men and women with migraine	4 months (Group A: 3 months fever- few followed by I month placebo. Group B: 2 months feverfew fol- lowed by I month placebo, then an addi- tional I month feverfew. No washout periods.)	One, 50 mg capsule 2x/day or placebo (chopped parsley)	50 mg of dried powdered leaves packed in gelatin capsules. 0.2% parthenolide content, prepared by investigators	Feverfew caused a significant (p<0.01) reduction in pain intensity (p<0.001). There was a significant (p<0.017–0.001) reduction in vomiting, nausea, sensitivity to noise, and sensitivity to light.
Anderson et al., 1988	Migraine	O, C, RS n=60 women with history of common or classical migraine for at least 2 years	30 of the patients had been using feverfew daily for at least 11 consecutive months; 30 of the patients were nonusers	Varied, patients were self-dosing	This study examined blood and urine, and did not dispense feverfew. Patients self-administered raw feverfew leaves, or dried leaves in capsules or tablets	Prophylactic use of feverfew by migraine sufferers did not result in increases in chromosomal aberrations or sister chromatid exchanges in peripheral lymphocytes, nor did it produce mutagenic urine. The effect of feverfew on migraine was not examined.
Murphy et al., 1988	Migraine	R, DB, PC, CO n=60 men and women with migraine	9 months (1 month single-blind placebo- run-in, 4 months feverfew, 4 months placebo)	70–114 mg capsule/day (mean 82 mg) (amount of powder varied with the strength of the preparation, as judged by its anti-secretory activity) or placebo (dried cabbage)	Dried fever- few leaves in capsules (2.19 mmol parthenolide) prepared by investigators, or placebo	Feverfew was associated with reduced number and severity of attacks. However, the duration of the attacks was unaltered. Feverfew caused a significant reduction in nausea and vomiting (p<0.02). No serious side effects were reported.
Johnson et al., 1985  Arthritis	Migraine	R, DB, PC n=17 patients with migraine who had been self administering raw feverfew leaves daily for at least 3 months	6 months	One, 25 mg capsule 2x/day	Capsules contained 5 freeze-dried feverfew leaflets weighing 25.7 mg, prepared by investigators	Feverfew taken prophylactically reduced the frequency and severity of symptoms of migraine (p<0.02), but not the duration of attacks. Feverfew also reduced incidence of nausea/vomiting (p<0.05). During months 3–6 the patients taking dried feverfew had the same number of attacks as when they were taking fresh feverfew. In contrast, the patients taking the placebo had a relapse and experienced a significant increase in the frequency and severity of migraines and associated symptoms of nausea and vomiting.
Author/Year Pattrick et al., 1989	<b>Subject</b> Rheumatoid arthritis	Design R, DB, PC n=41 women with classical or definite rheumatoid arthritis (ages 28–65 years)	<b>Duration</b> 6 weeks	Dosage 70–86 mg/day (mean 76 mg) or placebo (cabbage)	Preparation Dry, powdered leaf (equivalent to 2–3 μmol parthenolide), prepared by investigators	Results/Conclusion  No differences observed between the groups. No apparent benefit from oral feverfew for rheumatoid arthritis.

KEY: C – controlled, CC – case-control, CH – cohort, CI – confidence interval, Cm – comparison, CO – crossover, CS – cross-sectional, DB – double-blind, E – epidemiological, LC – longitudinal cohort, MA – meta-analysis, MC – multi-center, n – number of patients, O – open, OB – observational, OL – open label, OR – odds ratio, P – prospective, PB – patient-blind, PC – placebo-controlled, PG – parallel group, PS – pilot study, R – randomized, RC – reference-controlled, RCS – retrospective cross-sectional, RS - retrospective, S – surveillance, SB – single-blind, SC – single-center, U – uncontrolled, UP – unpublished, VC – vehicle-controlled.